

### COVID-19 (Coronavirus Disease) CASES ARE RISING. ACT NOW! WEAR A MASK STAY 6 FEET APART MENU >

# V-safe After Vaccination Health Checker

Updated Dec. 10, 2020 Print



### Get vaccinated. Get your smartphone. Get started with v-safe.

Use your smartphone to tell CDC about any side effects after getting the COVID-19 vaccine. You'll also get reminders if you need a second vaccine dose.

V-safe is a smartphone-based tool that uses text messaging and web surveys to provide personalized health check-ins after you receive a COVID-19 vaccination. Through v-safe, you can quickly tell CDC if you have any side effects after getting the COVID-19 vaccine. Depending on your answers, someone from CDC may call to check on you and get more information. And v-safe will remind you to get your second COVID-19 vaccine dose if you need one.

#### Other v-safe Resources

Troubleshooting	>
Frequently Asked Questions about v-safe	>

Your participation in CDC's v-safe makes a difference — it helps keep COVID-19 vaccines safe.



When you get a COVID-19 vaccine, your healthcare provider will give you a **v-safe** information sheet. This sheet provides instructions on how to register and use **v-safe**.

## How to register and use v-safe

You will need your smartphone and information about the COVID-19 vaccine you received. This information can be found on the vaccination record card you received during your vaccination; if you cannot find your card, please contact your healthcare provider.



## Register

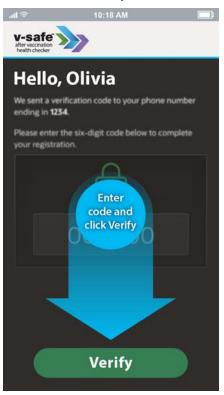
1. Go to the **v-safe** website (link provided on the **v-safe** information sheet your healthcare provider gave you during your COVID-19 vaccination). Read the onscreen instructions and click **Get Started**.



2. Enter your name, mobile number, and other requested information. Click Register.



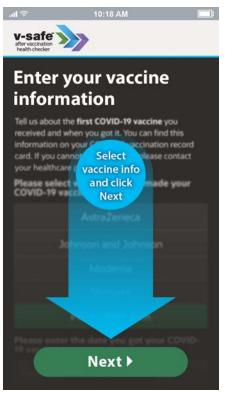
3. You will receive a text message with a verification code on your smartphone. Enter the code in **v-safe** and click **Verify**.



4. At the top of the screen, click Enter vaccine information.



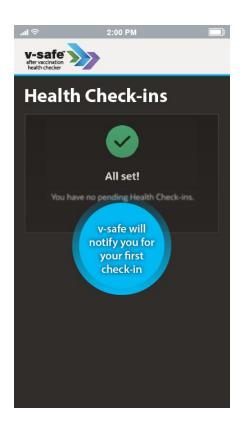
5. Select which COVID-19 vaccine you received (found on your vaccination record card; if you cannot find your card, please contact your healthcare provider) and enter the date you were vaccinated. Click **Next**.



6. Review your vaccine information. If correct, click **Submit**. If not, click **Go Back**.



7. Congrats! You're all set! If you complete your registration before 2 p.m. local time, **v-safe** will start your initial health check-in around 2 p.m. that day. If you register after 2 p.m., **v-safe** will start your initial health check-in immediately after you register — just follow the instructions.



Registration **before** 2 p.m. local time:

Registration after 2 p.m. local time:



https://www.cdc.gov/coronavirus/2019-ncov/vaccines/safety/vsafe.html

#### What happens next?

You will receive a reminder text message from **v-safe** around 2 p.m. local time for the next check-in. Just click the link in the text message to start the check-in.



# Complete a v-safe health check-in

1. When you receive a **v-safe** check-in text message on your smartphone, click the link when ready.



2. Follow the instructions to complete the check-in.





#### Need help with v-safe?

Call 800-CDC-INFO (800-232-4636) TTY 888-232-6348 Open 24 hours, 7 days a week

#### More Information

Ensuring the Safety of COVID-19 Vaccines

Information about COVID-19 Vaccines

Frequently Asked Questions about COVID-19 Vaccination

Last Updated Dec. 10, 2020 Content source: National Center for Immunization and Respiratory Diseases (NCIRD), Division of Viral Diseases